



Babinet-Soleil Compensator

HIGHLIGHTS

- Broad wavelength range 400-1100 nm
- High phase contrast $1/500 \lambda$
- Stable construction

APPLICATIONS

- Polarisation measurement
- R & D
- Quality control

PRINCIPLE OF OPERATION

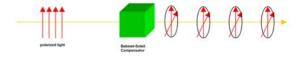
BSC100 Babinet-Soleil The compensator comprises one long (44mm x 14mm) and one short wedge (14 x 14mm) of crystalline quartz with identical wedge angles. The thickness of the wedges are adjusted such that a relative optical retardation of zero occurs in the middle of the optic. The optic is housed in a precision linear mechanism translation and ist adjustable via a micrometer screw.

APPLICATIONS

The BSC100 serves as an adjustable retardation element for all wavelengths within the transmission range of the device.

It may also be used for precise compensation of a waveplate.

Due to the cement-free construction, the unit may be used at relatively high power densities.



Artifex Engineering Bollwerkstr. 17A 26725 Emden, Germany



SPECIFICATIONS

PARAMETER	Conditions	MIN	Түр	MAX	Units
Wavelength Range		400		1100	nm
Retardation Range	1000nm	0		2π	Radians
Phase Contrast		1/500 λ			
Clear Aperture		10			mm

ORDERING INFORMATION

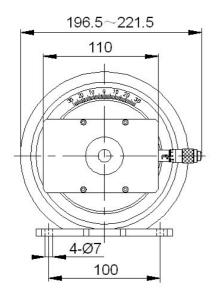
Order number: BSC100

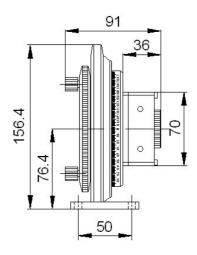
Contents:

No.	Description	Qty.
1	BSC100 Babinet-Soleil Compensator	1
2	User's Manual	1
3	Calibration Certificate	1
4	Storage Box	1

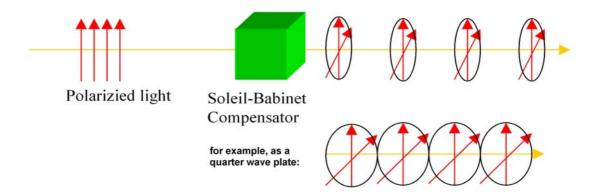
DIMENSIONS





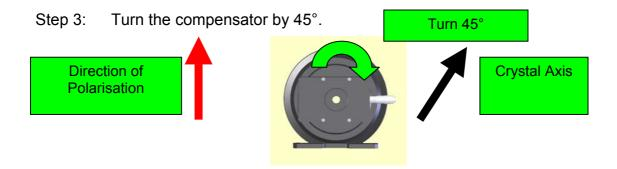


DIRECTIONS FOR USE



- Step 1: Place the BSC100 in the beam.
- Step 2: Orient the crystal axis of the compensator parallel to the direction of polarization of the beam.





- Step 4: Set the stop screw.
- Step 5: Set the desired retardation using the micrometer screw. The calibration of the micrometer screw is delivered with the unit.

COMMENTS

Cleaning:

Use only clean, dry air to remove dust from the unit. Never use pressurized air from an installed line (Oil!). Dirt, fingerprints and oil may be removed using lens cleaning paper or cotton swabs and a suitable solvent such as isopropyl alcohol.

Storage:

Store in a clean, dry place. We recommend using the case delivered with the unit for storage. Store the unit in a clean condition.

NOTICE

Artifex Engineering reserves the right to make changes to its products or to discontinue any product or service without notice and advises customers to obtain the latest version of relevant information to verify, before placing orders, that information being relied on is current and complete. All products are sold subject to the terms and conditions of sale supplied at the time of order acknowledgement, including those pertaining to warranty, patent infringement and limitation of liability.

Customers are responsible for their applications using Artifex Engineering components.

Artifex Engineering assumes no liability for applications assistance or customer product design. Artifex Engineering does not warrant or represent that any license, either express or implied, is granted under any patent right, copyright, or other intellectual property right of Artifex Engineering covering or relating to any combination, machine, or process in which such products or services might be or are used. Artifex Engineering's publication of information regarding any third party's products or services does not constitute Artifex Engineering's approval, warranty or endorsement thereof.

Attention: The BSC100 is designed for use with lasers. Personnel who use this instrument must, therefore, be instructed in the safe use of lasers and laser beams.

Always wear the proper laser safety glasses designed for the laser in use!

Never allow the direct or reflected laser beam to impinge on the eyeball or to come into contact with the skin!

Copyright © 2009, Artifex Engineering



Bollwerkstr. 17A 26725 Emden, Germany