Low-Noise Quantum Cascade Laser Driver Instrument

低電流ノイズQCLドライバー



- Output currents of 500 mA, 1 A, 1.5 A, 2 A
- Low noise: <0.4 µA RMS up to 100 kHz (QCL500-LAB, typical)
- Compliance voltage is adjustable, 10-20 V (Note: the unit will only deliver the voltage that the load requires, up to the compliance voltage limit.)
- Analog modulation up to 2-3 MHz

S

Ш

A T E

Ш

u

- · Constant Current Mode operation
- · Touchscreen with intuitive user interface
- · Safety features protect your QCL investment
 - » Adjustable soft-clamp current limit, with Brick-Wall Never-Exceed circuitry
 - » Password protection available to lock out a selectable control set
 - » Key switch, active, and passive interlocks
 - » Brown-out, reverse-voltage, & overvoltage protection
 - » Driver over-temperature protection circuit
 - » Relay shorts output when current is disabled
 - » AC input and patented power supply filtering
 - » 2 second turn-on delay adjustable
 - » 1.5 msec current ramp

· Feature-rich for research projects

- » USB and Ethernet interfaces with software included
- » Auto voltage/current scan function
- » Data collection using a computer or USB flash drive
- » Field upgradeable firmware
- » Sophisticated error handling
- » Save and recall functions for specific set ups
- Trigger output: TTL pulse to sync with other measurement task from a remote instrument
- · 5 V output for alignment LED
- CE compliant, compatible with CDRH laser regulations
- All software and instrument documentation, as well as additional data storage, provided on a USB flash drive
- Optional rack mount kit: 2 U height, ½ rack width
- AC input switch selectable from 115/230 ±15% VAC with a 50/60 Hz power-line frequency

EATURES

Low-Noise Quantum Cascade Laser Driver Instrument

THE LOWEST-NOISE DRIVER NOW **AVAILABLE AS AN INSTRUMENT**

These low noise QCL instruments have the lowest current noise density of any commercially available. Powering your QCL with this patented1 driver gives you narrow linewidth, stable center wavelength, and repeatable scans. This is the right instrument for lasers that require a high-precision and ultra-low noise current source to measure concentrations lower than ever before. The 500 mA QCL driver exhibits noise performance of 0.4 µA RMS to 100 kHz, and an average current noise density of 1 nA / $\sqrt{\text{Hz}}$ —the lowest available today.

ULTRA-NARROW QCL LINEWIDTH

In order to maintain their characteristically tight center linewidths and minimize jitter, quantum cascade lasers must be powered by drivers with exceptionally low current noise density. Our customers have reported achieving narrower linewidths with our QCL drivers than any other they've used.

HIGHEST MODULATION BANDWIDTH

The high modulation bandwidth and fast rise-time maintains modulation waveform integrity so you can shape the laser output profile exactly as your application requires.

INTUITIVE USER INTERFACE AND SUPERIOR SOFTWARE CONTROL

With Wavelength's plug and play instrument, you have the ability to quickly set the controls using either the instrument touchscreen or remote control, and then easily monitor the results.

PROTECT YOUR OCL INVESTMENT

All the essential control and monitor functions you expect in a Wavelength product are incorporated into this QCL driver, along with protection circuitry to safeguard your QCL from minor power source faults, over-temperature conditions, and electrical faults.

APPLICATIONS

Due to their unique construction, QCLs operate with high power in the near-IR through terahertz ranges. These wavelengths are particularly suited to detection of molecules significant to humans. Applications for the lower noise QCL driver include: remote detection of explosive materials, medical diagnosis using the breath, non-invasive glucose testing, emissions monitoring, and pharmaceutical process quality control. Additional applications include anesthesia and hospital air quality monitoring, leak detection, and remote imaging.



Figure 1. Control Screen





Figure 2. **Monitor Screen**



Limit Screen Figure 3.



光貿易株式会社 〒113-0034 東京都文京区湯島3-13-8湯島不二ビル301 メール: contact@hikari-trading.com ウェブサイト: http://www.hikari-trading.com tari inc. TEL: 03-3832-3117 FAX: 03-3832-3118

© January, 2015 QCL1000-LA401-C

¹ Covered by U.S. Patents 6,696,887; 6,867,644 and 7,176,755. Licensed from Battelle Memorial Institute.

Low-Noise Quantum Cascade Laser Driver Instrument

CONTROL THE INSTRUMENT VIA REMOTE COMPUTER

The QCL Laboratory Series instruments can be controlled remotely from a computer using the LAB Quick Connect Application software. Once the software is downloaded and the instrument connected to the computer via a USB or Ethernet cable, all operations can be performed remotely.

ADJUST, ENABLE, AND SCAN FROM THE CONTROL SCREEN

Adjust Setpoint, Limit Current, Supply Voltage, Cable Resistance, Turn On Delay, and complete a VI scan, all from the remote computer Control Screen.

Enable and disable current to the laser or turn the instrument front panel on and off.

ALLOW OR RESTRICT PERMISSIONS

The LAB instrument allows two levels of permissions, Normal User and Super User. The Super user has the ability to modify any remote operation and to assign permissions for Normal Users. Access to permissions is password protected and the ability to access specific variables or profiles can also be allowed or denied. For example, changing the current or voltage limits can be restricted while allowing setpoint changes.

SAVE AND RECALL SETTINGS

All of the values to operate the QCL laser can be entered in a profile. Up to ten profiles can be uniquely named and appear on the instrument even when disconnected from the remote computer.

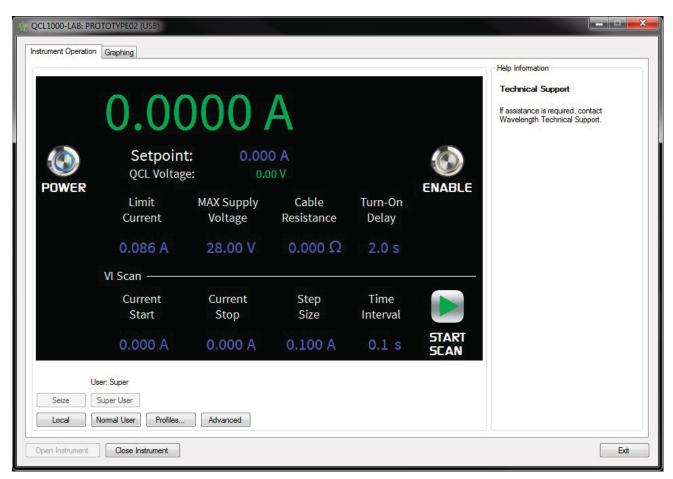


Figure 4. Remote Computer Control Screen



Low-Noise Quantum Cascade Laser Driver Instrument

QCC DKIVCK SI CCII ICATIONS								
DRIVER OUTPUT CURRENT	MIN	TYP	MAX	UNIT	NOTE			
Output Current	0.5,	1.0, 1.5	, 2.0	Α				
PMS Noice Current	0.4	1	12	IIV DMC	OCI 1000 a			

NCL DRIVER SPECIFICATIONS

DINIVER COTT OF CORRECT	101114		IVIAA	01411	NOTE
Output Current	0.5, 1.0, 1.5, 2.0		А		
RMS Noise Current	0.4	1	1.3	μA RMS	QCL1000 at 500 mA output, 100 kHz test bandwidth
Noise Current Density	1	2	4	nA / √Hz	QCL1000 at 500 mA output, 10 Ω test load
Stability	5	10	15	ppm	25°C ambient
Temperature Coefficient	5	10	18	ppm / °C	
Compliance Voltage	10		20	V	Internal Supply Voltage can be adjusted from the front panel.
Modulation Bandwidth 2 3 MHz		MHz	sinewave		
Rise/Fall Time	2	250 / 200		nsec	to full scale
Slew rate		30		V / µsec	
Depth of Modulation		90		%	at 500 kHz
Cl Ctt D		4 -			An and a line

Slow Start Ramp	1.5	msec	to setpoint			
POWER SUPPLY REQUIREMENTS	VALUE			NOTE		
AC Power Supply and Line Frequency	100-120 / 220-240 VAC, 2 A, 50-60 Hz			Switch selectable: 100-120 V and 220-240 V, appropriate power cord supplied		
Fuse for 220-240 V	0.63 A,	250 V, fast	blow	5 x 20 mm, Part #0217.630MXP, Littelfuse		
Fuse for 100-120 V	1.25 A,	250 V, fast	blow	5 x 20 mm, Part #02351.25HXP, Littelfuse		

ABSOLUTE MAXIMUM RATINGS	VALUE	UNIT	NOTE
Case Operating Temperature	-40 to 50	°C	
Weight	11.4 (~8)	lbs (kg)	
Size	3.47 x 8.86 x 17.72	inches	

WHAT'S INCLUDED

- QCL Instrument
- Power Cable, type appropriate for final
- USB Flash Drive, includes all necessary software, instrument documentation, and additional storage space
- Keys for the Keyswitch

ORDERING INFORMATION

Interlock Kit with interlock connectors

COMPUTER REQUIREMENTS FOR REMOTE CONTROL OPERATION ONLY

Hardware

- 1 GHz or faster 32-bit (x86) OR 64-bit (x64) processor
- 1 GB RAM 32-bit or 2 GB RAM 64-bit
- 16 GB available hard disk space for 32-bit or 20 GB for 64-bit
- DirectX 9 graphics device with WDDM 1.0 or higher driver

Software

- Windows 8, 7 SP1, or Vista SP2 Operating System
- 4.5 .NET framework

QCL500 LAB	500 mA QCL Instrument					
QCL1000 LAB	1.0 A QCL Instrument					
QCL1500 LAB	1.5 A QCL Instrument					
QCL2000 LAB	2.0 A QCL Instrument					
NOISESCAN	Noise Characterization Scan					
QCL TL LOW	Resistive Test Load for QCL500 or QCL1000					
QCL TL 1500	Resistive Test Load for QCL1500					
QCL TL 2000	Resistive Test Load for QCL2000					
RCKMT-LAB SNGL	19" Single Unit Rack Mount Kit					
RCKMT-LAB DUAL	19" Dual Unit Rack Mount Kit					
INTLK REPL KIT	Interlock Replacement Kit with BNC terminator and modified D-SUB connector to override interlocks					

Free, effective, and responsive technical support is available.











光貿易株式会社 〒113-0034 東京都文京区湯島3-13-8湯島不二ビル301 メール: contact@hikari-trading.com ウェブサイト: http://www.hikari-trading.com TEL: 03-3832-3117 FAX: 03-3832-3118

© January, 2015 QCL1000-LA401-C